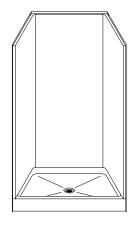
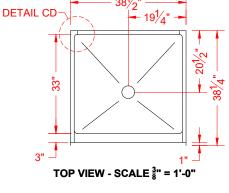
MODEL: 4LSS3838FBAFR*

REMODELER



PERSPECTIVE VIEW - N.T.S.



*ALL ACCESSORIES OPTIONAL

DETAIL CS DETAIL PJ DETAIL AD

FRONT ELEVATION - SCALE: 3" = 1'-0"



Features:

- -Molded, four-piece gelcoat/fiberglass shower
- -"Smooth" wall finish, white (standard)
- -Integral full wood backing for strength and unlimited accessory placement
- -Flat back wall to avoid interference for window trim kits, grab bars, etc.
- -Above floor rough allows for a minimum of 3" clearance from the bottom of the drain recess to the sub floor

*OTHER THRESHOLD HEIGHTS **AVAILABLE UPON REQUEST MAX TRIM HEIGHT OF 7-1/2"**

* - SEE BACK FOR DETAIL SECTIONS

PRODUCT SPECIFICATIONS:

- -Multi-piece shower module shall be constructed of gelcoat/fiberglass with full integral plywood backing in the walls -Door opening: 35-7/8" x 76-1/4"
- -Rough-In: Stud opening +1/4" -0" Nominal Dimensions.
- C.S.I. FORMAT SPECIFICATION TEXT AVAILABLE

PRODUCT INFORMATION:

ASSEMBLY VIEW - N.T.S.

- -Accessories: Polished chrome/satin stainless standard, others available.
- -Colors: White as standard, others to match any major fixture manufacturer, also available with sprayable solid surface in many colors

OPTIONAL ACCESSORIES:

INSTALLED BY OTHERS:

- -Seat, folding
- -Grab bar
- -Soap dish
- -Mixing valve, pressure-balancing, lever handle, pre-plumbed tree to supply elbow
- -Curtain rod brackets
- -Curtain and rod
- -No-caulk brass drain
- -Flange-window trim kits

CODES:

Designed and manufactured in compliance with the following standards and codes:

- -ANSI Z124.2 Standards for Plastic Showers -IPC International Plumbing Code
- -UPC Uniform Plumbing Code

NOTICE OF LIMITATION:

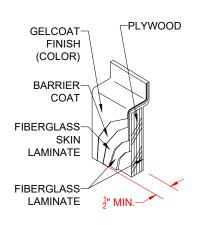


We reserve the right to make revisions without notice in the design of fixtures or in packaging unless this right has specifically been waived at the time the order is accepted.

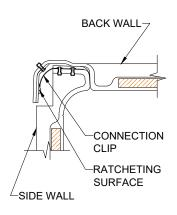
page 1 of 2

☐ 4LSS3838FBAFR

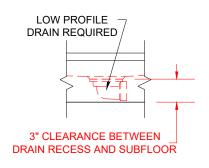
REMODELER



DETAIL CS - SCALE: N.T.S. CROSS SECTION DETAIL

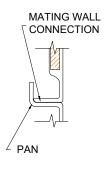


DETAIL CD - SCALE: 3" = 1'-0"
CORNER DETAIL



DETAIL AD - SCALE: N.T.S.

AFR DETAIL



DETAIL PJ - SCALE: 3" = 1'-0"
PAN JOINT DETAIL

