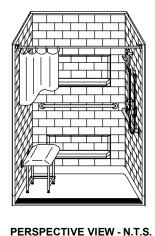
# MODEL: 4LBS24836B75FTT.V3\*

### \*ALL ACCESSORIES OPTIONAL

## BARRIER FREE

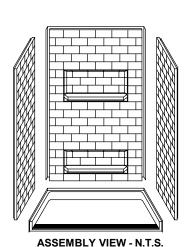


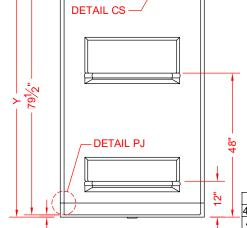
SEE OVER

TOP VIEW - SCALE 3" = 1'-0"

Features:

- -Molded, four-piece gelcoat/fiberglass shower module with trench drain under a stainless steel grate
- -"Subway Tile" wall finish, white (standard) -Integral full wood backing for strength and unlimited accessory placement
- -No mud set is required, but an adhesive kit is supplied
- -Available in various threshold heights
- -On all threshold heights 1-1/4" or shorter, no mud set is required and an
- anchoring adhesive kit is supplied
- -On all threshold heights 1-1/2" or taller, no mud set is required





FRONT ELEVATION - SCALE:  $\frac{3}{8}$ " = 1'-0"

	UNIT	THRESHOLD
	HEIGHT	HEIGHT
MODEL#	Υ	Z*
4LBS24836B75FTT.V3	81-1/4"	3/4" MIN
4LBS24836B2FTT.V3	82-1/2"	2" MAX
		-

\* - SEE BACK FOR DETAIL SECTIONS

#### PRODUCT SPECIFICATIONS:

-Multi-piece shower module shall be constructed of gelcoat/fiberglass with full integral plywood backing and a stainless steel drain grate. -Rough-In: Stud opening +1/4" -0" Nominal Dimensions.

#### C.S.I. FORMAT SPECIFICATION TEXT AVAILABLE

#### PRODUCT INFORMATION:

-Accessories: Factory installed, unless prone to damage during installation/shipping. Polished chrome/satin stainless standard, others available. -Colors: White as standard, others to match any

- major fixture manufacturer, also available with sprayable solid surface in many colors
- -Custom curb heights, other than shown, are available (between min. and max.)

#### OPTIONAL ACCESSORIES:

**INSTALLED BY OTHERS:** 

-Grab bar

-Seat, folding

-Mixing valve, pressure balancing, lever handle, pre-plumbed tree to supply elbow

-Curtain and rod

-Trench grate and No-caulk drain (INCLUDED)

#### CODES:

Designed and manufactured in compliance with the following standards and codes:

-ANSI Z124.2 Standards for Plastic Showers

-UPC / IPC compliant when in accordance with Section 408.5 (UPC, 2021)

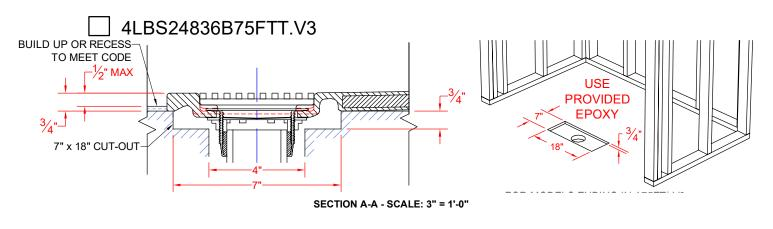
#### NOTICE OF LIMITATION:

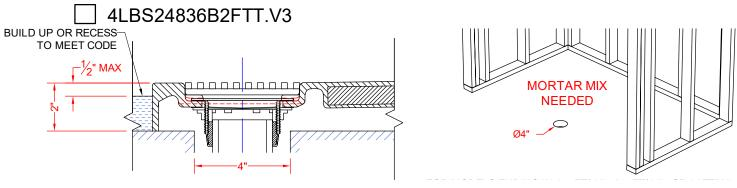
-Recess as needed to meet floor -Adhere to floor as required



We reserve the right to make revisions without notice in the design of fixtures or in packaging unless this right has specifically been waived at the time the order is accepted.

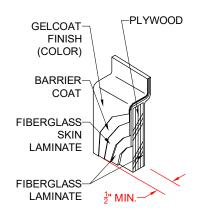
page 1 of 2



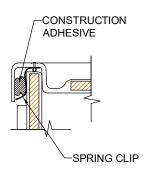


SECTION A-A - SCALE: 3" = 1'-0"

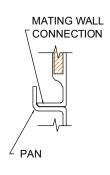
\*\*OTHER THRESHOLD HEIGHTS AVAILABLE UPON REQUEST\*\*



DETAIL CS - SCALE: N.T.S. CROSS SECTION DETAIL



DETAIL CD - SCALE: 3" = 1'-0"
CORNER DETAIL



DETAIL PJ - SCALE: 3" = 1'-0" PAN JOINT DETAIL

